

Globe valve actuator for 2-way and 3-way globe valves

- Actuating force 500 N
- Nominal voltage AC 230V
- · Control: Open-close, 3-point
- · Nominal stroke 15 mm



Technical data		
Electrical data	Nominal voltage	AC 230 V
	Nominal voltage frequency	50/60 Hz
	Nominal voltage range	AC 198264V
	Power consumption in operation	3.5 W
	Power consumption in rest position	0.5 W
	Power consumption for wire sizing	6.5 VA
	Connection supply / control	Terminals 4 mm <sup>2</sup> and cable 1 m, 3 x 0.75 mm <sup>2</sup>
	Parallel operation	Yes
Functional data	Actuating force	500 N
	Manual override	Gear disengagement with push-button, can be
		locked
	Nominal stroke	15 mm
	Actuating time	150 s / 15 mm
	Sound power level motor max.	45 dB (A)
	Position indication	Mechanical 5 15 mm stroke
Safety	Protection class IEC/EN	II Protective insulated
	Degree of protection IEC/EN	IP54
	EMC	CE in accordance with 2004/108/EC
	Certification IEC/EN	Certified to: IEC/EN 60730-1 and IEC/EN 60730-2-14
	Mode of operation	Type 1
	Rated current voltage supply	4 kV
	Control pollution degree	3
	Ambient temperature	0°C 50°C
	Non-operating temperature	-40°C 80°C
	Ambient humidity	95% r.h., non-condensing
	Maintenance	Maintenance-free
		-

## Safety notes



Weight

Weight approx.

 This actuator has been designed for application in stationary heating, ventilation and air-conditioning systems and is not allowed to be used outside the specified field of application, especially in aircraft or in any other airborne means of transport.

1.320 kg

- Only authorised specialists may carry out installation. All applicable legal or institutional installation regulations must be complied with during installation.
- The switch for changing the direction of motion/the closing point may be adjusted only by authorised personnel. The direction of stroke is critical, particularly in connection with frost protection circuits.
- The device may only be opened at the manufacturer's site. It does not contain any parts that can be replaced or repaired by the user.
- The device contains electrical and electronic components and is not allowed to be disposed of as household refuse. All locally valid regulations and requirements must be observed.

# Globe valve actuator, open-close, 3-point, AC 230 V, 500



### **Product features**

**Direct mounting** Simple direct mounting on the globe valve by means of form-fit hollow clamping jaws.

The actuator can be rotated by 360° on the valve neck.

Manual control with pushbutton possible - temporary, permanently. The gear is Manual override

disengaged and the actuator decoupled for as long as the button is pressed / latched. The stroke can be adjusted by using a hexagon socket screw key (4 mm), which is inserted into the top of the actuator. The stroke spindle extends when the key is

rotated clockwise.

High functional reliability The actuator is overload protected, requires no limit switches and automatically stops

when the end stop is reached.

Combination valve/actuator Refer to the valve documentation for suitable valves, their permitted medium

temperatures and closing pressures.

**Position indication** The stroke is indicated mechanically on the bracket with tabs. The stroke range

adjusts itself automatically during operation.

Home position Setting ex-works: Actuator spindle is retracted.

When valve-actuator combinations are shipped, the direction of motion is set in

accordance with the closing point of the valve.

Direction of stroke switch When actuated, the direction of stroke switch changes the running direction in normal

operation.

#### **Accessories**

	Description	Туре
Electrical accessories	Auxiliary switch	S2A-H

#### **Electrical installation**

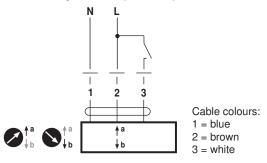


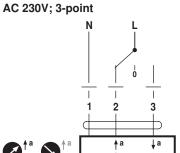
#### **Notes**

- · Parallel connection of other actuators possible.
- Direction of stroke switch factory setting: Actuator spindle retracted.

### Wiring diagrams

### AC 230 V, open-close (one-wire)





Cable colours:

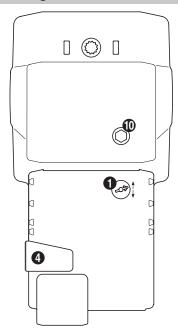
1 = blue

2 = brown

3 = white



# Operating controls and indicators



## (1) Direction of stroke switch

Switching: Direction of stroke changes

### (4) Gear disengagement button

Press button: Gear disengages, motor stops, manual override possible

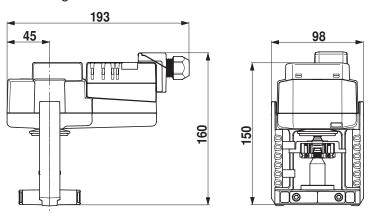
Release button: Gear engages, standard mode

#### (10) Manual override

Clockwise: Actuator spindle extends Counterclockwise: Actuator spindle retracts

# Dimensions [mm]

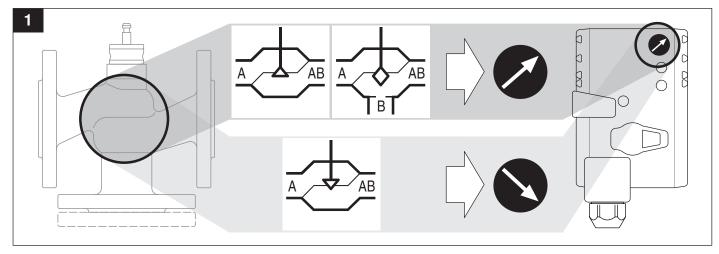
#### **Dimensional drawings**

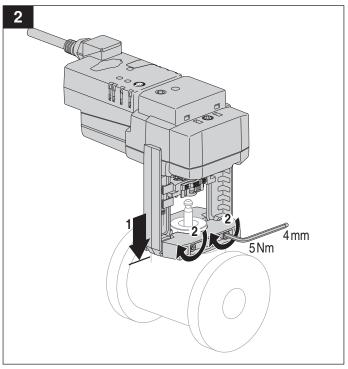


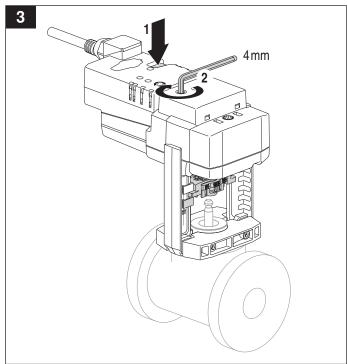
### **Further documentation**

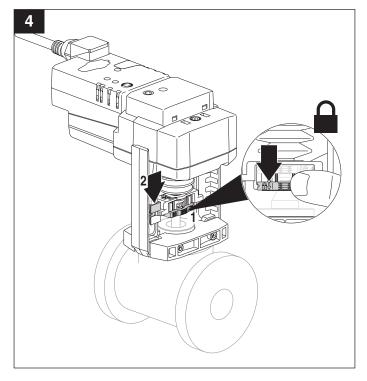
- · Data sheets for globe valves
- · Installation instructions for actuators and/or globe valves, respectively
- Notes for project planning for 2-way and 3-way globe valves (hydraulic characteristic curves and circuits, design and dimension, installation instructions, etc.)
- · Overview "Valve-actuator combinations"

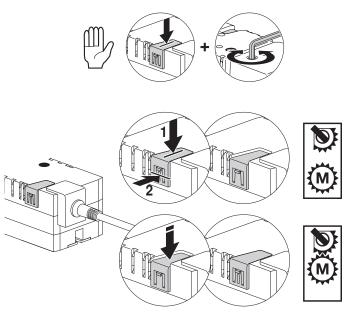








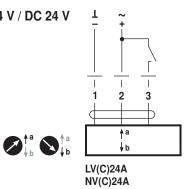








AC 24 V / DC 24 V

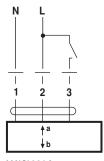


SV(C)24A

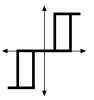
AC 230 V

⚠

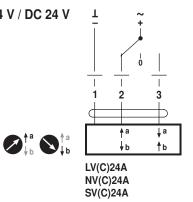
⚠



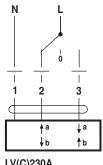
LV(C)230A NV(C)230A SV(C)230A



AC 24 V / DC 24 V



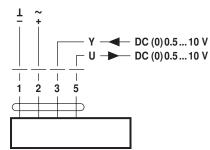
AC 230 V



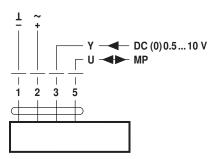
LV(C)230A NV(C)230A SV(C)230A



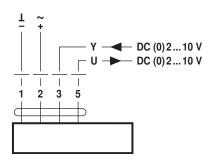
AC 24 V / DC 24 V



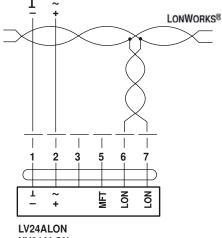
LV(C)24A-SZ LV(C)24A-MF NV(C)24A-SZ NV(C)24A-MF SV(C)24A-SZ SV(C)24A-MF



LV(C)24A-MP NV(C)24A-MP SV(C)24A-MP



LV(C)24A-SR NV(C)24A-SR SV(C)24A-SR



**NV24ALON**